

# CLEANSOURCE® PLUS SMS MODULAR UPS SYSTEMS

50Hz | 300kW | 380/400/415V FLYWHEEL TECHNOLOGY



## CLEANSOURCE® PLUS SMS SINGLE MODULAR UPS

### Overview

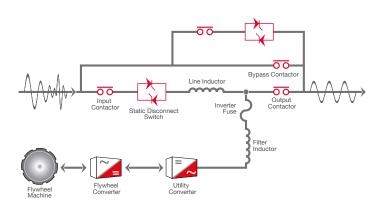
Active Power's Single Module System Flywheel UPS is the perfect combination of total cost of ownership, reliability and sustainability for any mission critical application.

Designed with highly predictable, battery-free energy storage, the Single Module System offers unmatched total cost of ownership for high availability organizations.

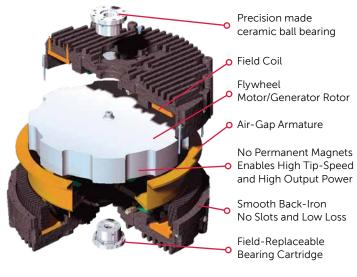
#### Parallel Online Architecture

The CLEANSOURCE® PLUS SMS is based on Active Power's Parallel Online Architecture which provides excellent isolation between input and output, while delivering Class 1 voltage regulation and dynamically cancelling effects of non-linear load harmonics.

This topology continuously provides online power protection to your data center, creating a clean sinusoidal output waveform and protecting critical operations against all nine IEEE power disturbances in a power dense, reliable, and energy-efficient package.



### FLYWHEEL TECHNOLOGY



- ► STORES 6.2 MJ OF ENERGY
- ▶ UP TO 2 MINS. OF RUN-TIME (LOAD DEPENDENT)
- ► WIDE OPERATING TEMPERATURE RANGE FROM 0°C TO 40°C
- ► HIGH DENSITY, HIGH EFFICIENCY DESIGN

### KEY BENEFITS AND FEATURES

- **UP TO 98% EFFICIENT**
- HALF THE SPACE OF LEGACY BATTERY-BASED UPS
- PARALLEL UP TO 8 SYSTEMS
- REDUNDANT FANS AND CONTROL POWER UNITS
- LOWER INSTALLATION COSTS
- LESS HEAT REJECTION
- LOWER COOLING REQUIREMENTS
- LOWER MAINTENANCE AND SERVICE
- COST-EFFECTIVE INSTALLATION

- COLOUR LCD TOUCH SCREEN DISPLAY
- REMOTE MONITORING CAPABILITY
- BUILT-IN POWER FACTOR CORRECTION
- GENERATOR COMPATIBILITY
- O DUAL INPUT (OPTIONAL)
- INTEGRATED MAINTENANCE BYPASS OPTION
- SEISMIC PROVISIONS CONSULT FACTORY
- 20-YEAR DESIGN LIFE
- **GENSTART OPTION**

# 40% TCO SAVINGS

PERMANENT ENERGY STORAGE
UP TO 98% ENERGY-EFFICIENT
LESS EXPENSIVE TO INSTALL
AND COMMISSION

**12**x

# LESS LIKELY TO FAIL

MOST RELIABLE ENERGY STORAGE SYSTEM

MINIMIZE RISK AND DISRUPTION FROM MAINTENANCE AND REPLACEMENT

**G** LESS CARBON EMISSIONS

OVER 40% LESS CARBON EMISSIONS OVER 20 YEARS TO HELP YOU ACHIEVE YOUR SUSTAINABILITY GOALS CLEANSOURCE® PLUS SMS combines a competitive initial cost with lower ongoing operational expense – up to 40% lower than traditional UPS over 20 years. The result is a dramatic TCO benefit for your application, with net savings.

#### **► SUPERIOR ENERGY EFFICIENCY**

Over 96% efficient at 40% load.

### ► REDUCED COOLING NEEDS

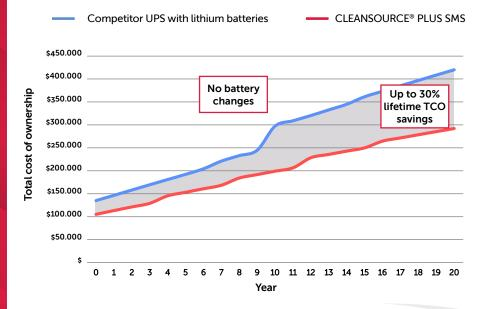
No need for dedicated cooling for batteries

### **► LOWER MAINTENANCE REQUIREMENTS**

Routine annual check-up and bearing change every third year.

### **▶** NO BATTERY CHANGES

Integrated flywheel with 20-year life.



## **PRODUCT SPECIFICATIONS**

RATING Maximum kVA					
Maximum kVA	RATING				
	333				
Maximum kW	300				
INPUT					
Voltage <sup>1</sup>	380/400/415V VAC 3-phase, 4-wire plus ground				
Voltage Range <sup>2</sup>	+10% / -15% at 400/415V (programmable)				
Frequency <sup>3</sup>	50 Hz +/- 10% maximum (programmable) +/- 3% (default)				
Power Factor	0.99 at rated load and nominal voltage				
Harmonic Current Linear load	<2% at 100% load				
Distortion Non-linear	r <sup>4</sup> <8% at 100% load				
Current - Nominal (380 VAC)	472A				
Current – Nominal (400 VAC)	449A				
Current - Nominal (415 VAC)	432A				
Current – Max. Continuous	530A				
Current – Max. Non Continuous	560A				
Surge Withstand	Meets IEEE 587/ANSI C62.41				
Walk-in	1 to 15 seconds (programmable)				
Internal Back Feed Protection	Yes				
OUTPUT					
Voltage	380/400/415 VAC 3-phase, 4-wire plus ground				
Steady Sta	+/-1% for +/-10% input				
Voltage Regulation Flywheel M	Mode +/-1% steady state				
Transient	+/-1% within 50 mSec for 100% load step				
Voltage Distortion <sup>4</sup>	<1% linear loads and <5% for 100% non-linear loads				
Inverter	PWM with IGBT switching				
Frequency	50Hz (mains synchronized) (normal operation +/- 0.2% free running)				
Load Power Factor Range	0.7 lagging / 0.9 leading without derating				
Slew Rate	Adjustable from 0.2Hz/second to 3.0Hz/second				
Siew Rate	506A				
Current – Nominal (380 VAC)					
	481A				
Current – Nominal (380 VAC)	481A 464A				
Current – Nominal (380 VAC) Current – Nominal (400 VAC)	464A  Cont: 105% 10 min: <110% 5 min: <125%				

ENERGY STORAGE			
Туре		Integrated Steel Flywheel spinning at 10,000RPM	
Flywheel Run Time (% Load)		100%: 75%: 50%: 25%:	20s 27s 39s 73s
Flywheel Recharge Time		<3 min (nominal) at 65kW	
GENERAL DATA			
Source Input		Single or Dual	
Parallel Capability		Yes, up to 8 systems	
Internal Static Bypass		Included	
Display		10-inch Colour Touch Screen Graphical Display	
Withstand Capability		65kA	
Remote Monitoring		Yes (optional)	
External Customer Contacts		8 Input and 8 Outputs (programmable)	
Internal Maintenance Bypass		Yes (optional)	
ENVIRONMENTAL			
Audible Noise		<75 dBA at 1 meter	
Temperature	Operating	32 to 104° F (0 to 40°C)	
remperature	Storage	-13 to 158° F (-25 to 70°C)	
Humidity		5% to 95% (non-condensing)	
Altitude		Up to 3,000ft (914m) 1.2°C derating for every 1,000ft above 3,000ft	
Emissions and Immunity		EN 62040-2	
Heat Rejection – Online		7.4 kW / 25,265BTU/hr	
PHYSICAL DATA			
Height		78.0in/1,981mm	
Width		58.6in/1,488mm	
Depth		34.1in/865mm	
Weight		4,799,4lbs/2,177kg	
Cable Entry		Top or Bottom	
SAFETY			
EN 62040-1			

<sup>1</sup> From grounded WYE source <sup>2</sup> +/-10% at 380VAC



Active Power Inc. 2128 West Braker Lane, Austin, TX 78758

activepower.com

Active Power Inc. is a division of the Piller group

<sup>&</sup>lt;sup>3</sup> 60Hz available

<sup>&</sup>lt;sup>4</sup> EN 62040-3